

LTM1400-7.1 ALL TERRAIN CRANE

84' MAIN BOOM[46+46+0+0+]@ 82° 161' LUFFING JIB 220,500 LBS CTWT **FULL OUTRIGGERS** 360° CHART

LIFT OF #4A, COLUMN 2

PICK WEIGHT: 35,000 LBS **HOOK BALL:** 1,885 LBS 355 LBS RIGGING: LOAD LINE: 830 LBS **TOTAL WEIGHT:** 38,070 LBS

CAPACITY @ 117'-10": 65,400 LBS PERCENT CAPACITY: 58.2%

LIFT OF #4, BRIDGE SECTION

PICK WEIGHT: 44,000 LBS 1,885 LBS **HOOK BALL:** RIGGING: 355 LBS LOAD LINE: 830 LBS TOTAL WEIGHT: 47,070 LBS

CAPACITY @ 111'-8": 66,000 LBS PERCENT CAPACITY: 71.3%

LIFT OF #5, BRIDGE SECTION

PICK WEIGHT: 27,000 LBS **HOOK BALL:** 1,885 LBS 355 LBS RIGGING: LOAD LINE: 830 LBS **TOTAL WEIGHT:** 30,070 LBS

CAPACITY @ 107'-10": 66,000 LBS PERCENT CAPACITY: <u>45.6</u>%

LIFTING AND RIGGING SOLUTIONS 647 NORTH HARTON STREET . ORANGE, CALIFORNIA 92868–1311
PHONE: 714/633–2100 FAX: 714/633–6901
FED I.D. NO. 95–3007071 A California Corporation This document is the sole property of Mr. Crane Inc. and is to be used only by then in the execution of their work. It is lent to the borrower for his / her confidential use only. In consideration of the loan of this document, the borrower promises and agrees to return it upon request without being reproduced, copied, lent, or used for any purpose other than that for which it is furnished. These documents are not represented as third-party engineering products. They are the property of MCI and are issued only in conjunction with the work to be performed by MCI. This document is not to be used by others without the expressed written consent of MCI and releasing MCI of all responsibility. No liability or assumption of risk will be accepted by MCI for the unauthorized use of these documents. Veights, dimensions, and other information used in producing this document may have been furnished by others, and is assumed to be the most accurate information. MCI is not responsibility. All documents are preliminary until accepted by customer.

1	3.14.17	ISSUE FOR REVIEW	Ρı
2			
3			
4			
5			
No.	Date	Revision	Da

BRIDGE LIFTS LIFTS 4A, 4, AND 5 **CRANE PLAN**

3.14.17 Drawn By:

Dwg Title:

Dwg No.:


NTS


Scale:

LTM1400-7.1 ALL TERRAIN CRANE 84' MAIN BOOM 161' LUFFING JIB 220,500 LBS CTWT, FULL OUTRIGGERS

Sht No.:

MC27084HL





MR. CRANE

LIFTING AND RIGGING SOLUTIONS
647 NORTH HARTON STREET . ORANGE, CALIFORNIA 92868-1311
PHONE: 714/633-2100 FAX: 714/633-6901
FED I.D. NO. 95-3007071 A California Corporation

This document is the sole property of Mr. Crane Inc. and is to be used only by them in the execution of their work. It is lent to the borrower for his / her confidential use only. In consideration of the loan of this document, the borrower promises and agrees to return it upon request without being reproduced, copied, lent, or used for any purpose other than that for which it is furnished. These documents are not represented as third-party engineering products. They are the property of MCI and are issued only in conjunction with the work to be performed by MCI. This document is not to be used by others without the expressed written consent of MCI and releasing MCI of all responsibility. No liability or assumption of risk will be accepted by MCI for the unauthorized use of these documents. Veights, dimensions, and other information used in producing this document may have been furnished by others, and is assumed to be the nost accurate information. MCI is not responsible for the accuracy supplied by others. MCI's advice and assistance is given in good faith, but without responsibility. All documents are preliminary until accepted by customer. No. Date

Date:

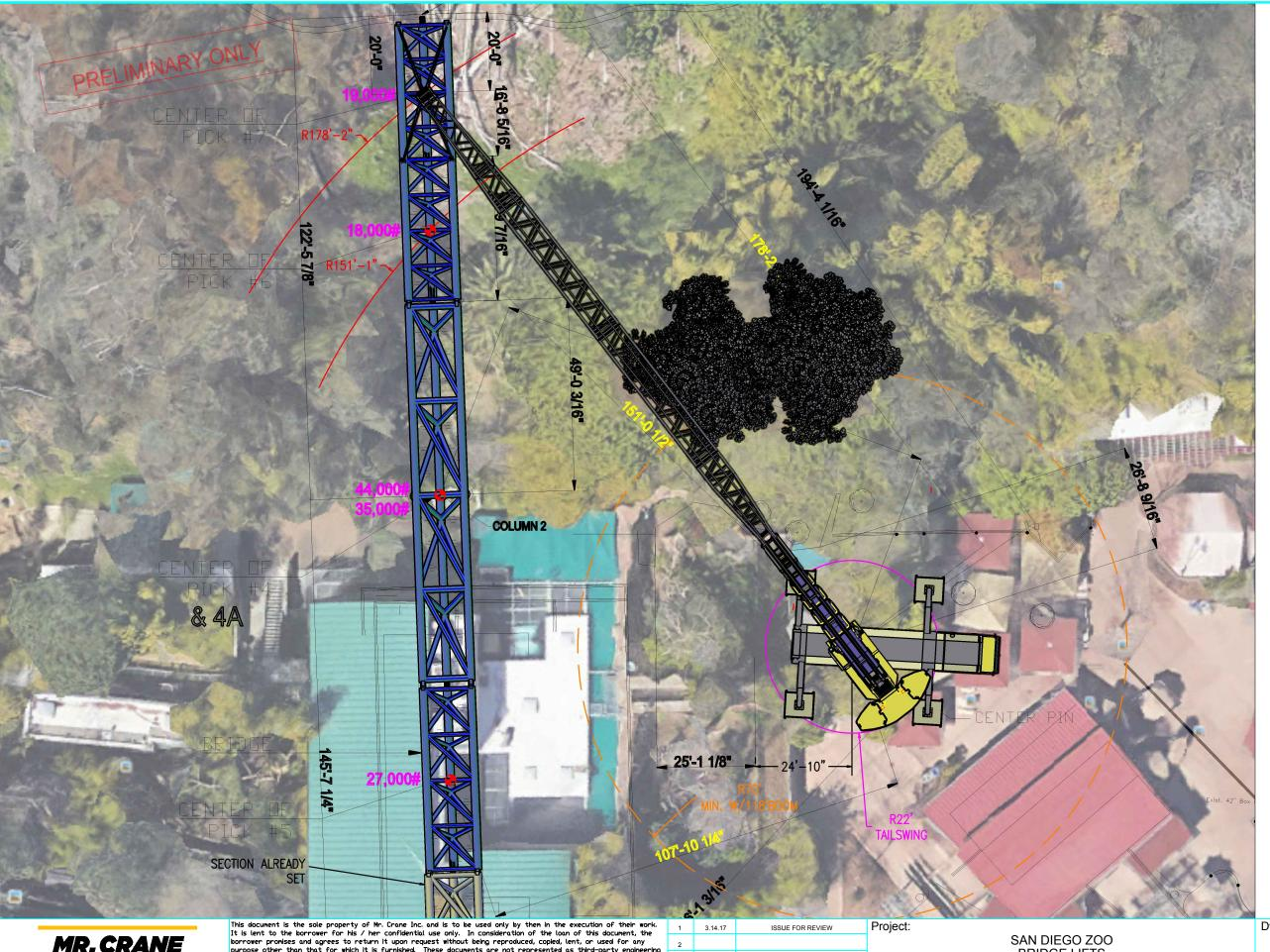
Revision

BRIDGE LIFTS LIFTS 4A, 4, AND 5 CRANE PLAN

LTM1400-7.1 ALL TERRAIN CRANE 84' MAIN BOOM 161' LUFFING JIB 220,500 LBS CTWT, FULL OUTRIGGERS

Sht No.:

3.14.17 Drawn By: NTS MC27084HL Scale: Dwg No.:



LTM1400-7.1 ALL TERRAIN CRANE

118' MAIN BOOM[46+46+0+0+] @ 75° 161' LUFFING JIB 220,500 LBS CTWT **FULL OUTRIGGERS** 360° CHART

LIFT OF #6, BRIDGE SECTION

PICK WEIGHT: 18,000 LBS 1,885 LBS **HOOK BALL:** 355 LBS RIGGING: LOAD LINE: 830 LBS **TOTAL WEIGHT:** 21,070 LBS

CAPACITY @ 151'-1": 38,200 LBS PERCENT CAPACITY: <u>55.2</u>%

LIFT OF #7, BRIDGE SECTION

PICK WEIGHT: 19,000 LBS **HOOK BALL:** 1,885 LBS RIGGING: 355 LBS LOAD LINE: 830 LBS TOTAL WEIGHT: 22,070 LBS

CAPACITY @ 178'-2": 36,800 LBS

PERCENT CAPACITY: 60%

MR. CRANE

LIFTING AND RIGGING SOLUTIONS 647 NORTH HARTON STREET . ORANGE, CALIFORNIA 92868–1311
PHONE: 714/633–2100 FAX: 714/633–6901
FED I.D. NO. 95–3007071 A California Corporation This document is the sole property of Mr. Crane Inc. and is to be used only by them in the execution of their work. It is lent to the borrower for his / her confidential use only. In consideration of the loan of this document, the borrower promises and agrees to return it upon request without being reproduced, copied, lent, or used for any purpose other than that for which it is furnished. These documents are not represented as third-party engineering products. They are the property of MCI and are issued only in conjunction with the work to be performed by MCI. This document is not to be used by others without the expressed written consent of MCI and releasing MCI of all responsibility. No liability or assumption of risk will be accepted by MCI for the unauthorized use of these documents. Veights, dimensions, and other information used in producing this document may have been furnished by others, and is assumed to be the most accurate information. MCI is not responsibility. All documents are preliminary until accepted by customer.

No. Date Revision Date:

SAN DIEGO ZOO BRIDGE LIFTS LIFTS 6 & 7 **CRANE PLAN**

3.14.17 Drawn By:

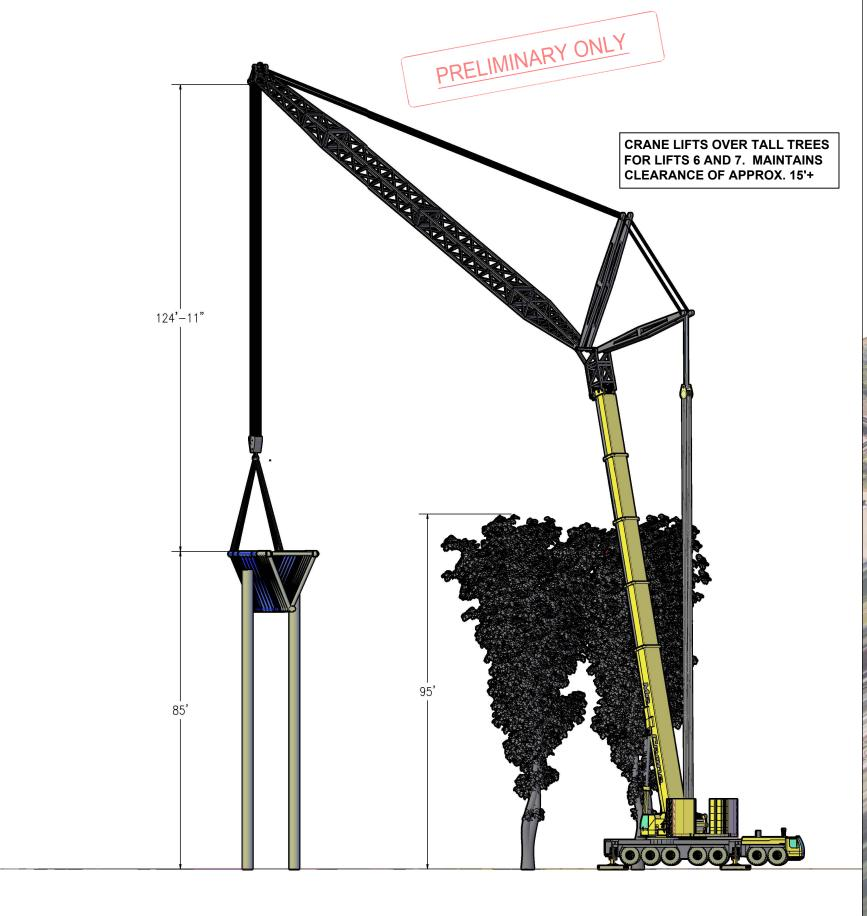
Dwg Title:


Scale:

NTS

LTM1400-7.1 ALL TERRAIN CRANE 118' MAIN BOOM 161' LUFFING JIB 220,500 LBS CTWT, FULL OUTRIGGERS

MC27084HL Dwg No.:





NTS

Dwg No.:

Scale:

MR. CRANE

LIFTING AND RIGGING SOLUTIONS
647 NORTH HARTON STREET . ORANGE, CALIFORNIA 92868-1311
PHONE: 714/633-2100 FAX: 714/633-6901
FED I.D. NO. 95-3007071 A California Corporation

This document is the sole property of Mr. Crane Inc. and is to be used only by them in the execution of their work. It is lent to the borrower for his / her confidential use only. In consideration of the loan of this document, the borrower promises and agrees to return it upon request without being reproduced, copied, lent, or used for any purpose other than that for which it is furnished. These documents are not represented as third-party engineering products. They are the property of MCI and are issued only in conjunction with the work to be performed by MCI. This document is not to be used by others without the expressed written consent of MCI and releasing MCI of all responsibility. No liability or assumption of risk will be accepted by MCI for the unauthorized use of these documents. Veights, dimensions, and other information used in producing this document may have been furnished by others, and is assumed to be the nost accurate information. MCI is not responsible for the accuracy supplied by others. MCI's advice and assistance is given in good faith, but without responsibility. All documents are preliminary until accepted by customer.

1 3.14.17 ISSUE FOR REVIEW FIOJECT

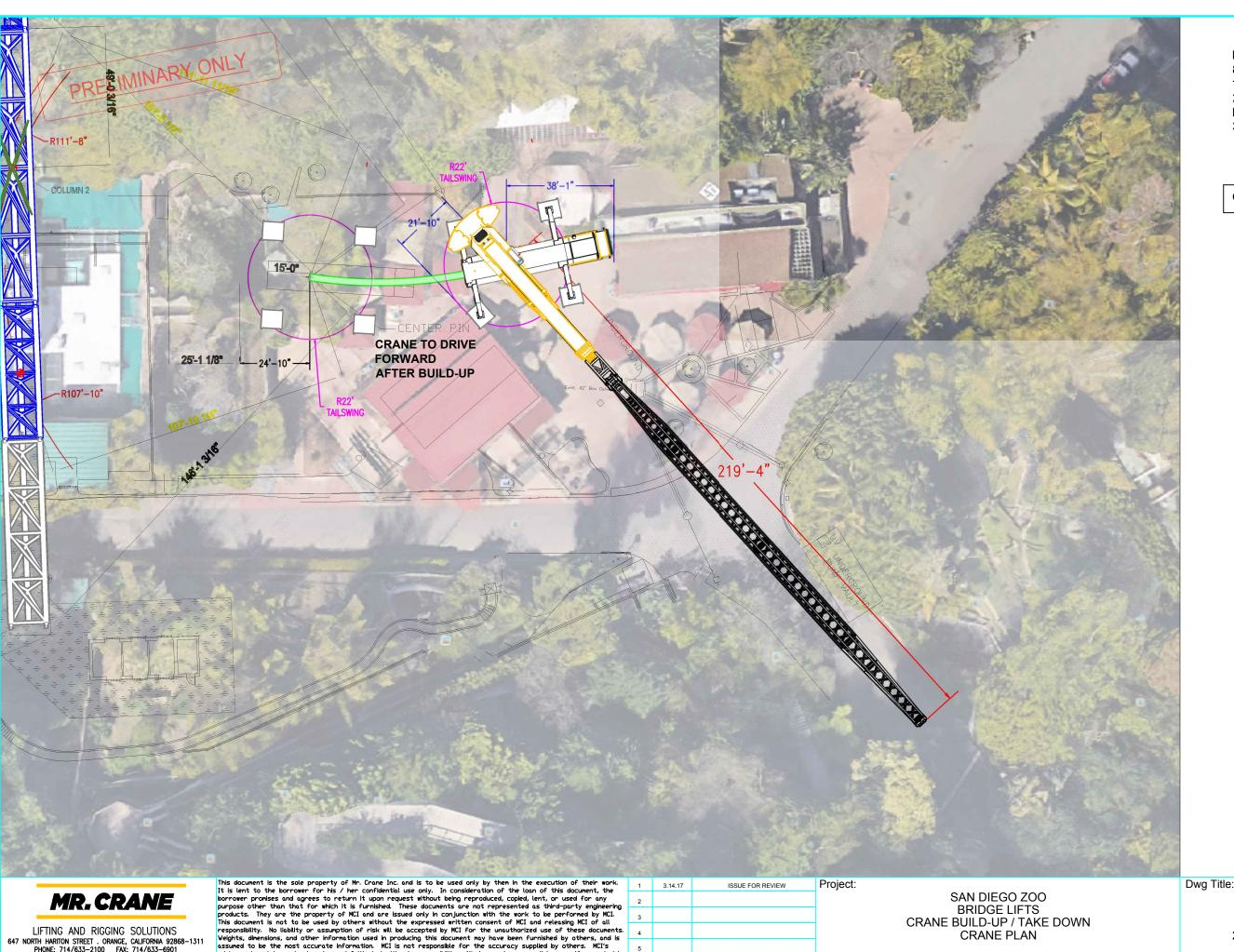
SAN DIEGO ZOO BRIDGE LIFTS LIFTS 6 & 7 CRANE PLAN

3.14.17 Drawn By:

LTM1400-7.1 ALL TERRAIN CRANE
118' MAIN BOOM
161' LUFFING JIB
220,500 LBS CTWT, FULL OUTRIGGERS

MC27084HL

Sht No.:



LTM1400-7.1 ALL TERRAIN CRANE

84' -118' MAIN BOOM 161' LUFFING JIB 220,500 LBS CTWT **FULL OUTRIGGERS** 360° CHART

CRANE BUILD-UP SPACE REQUIREMENTS

LTM1400-7.1 ALL TERRAIN CRANE 84' -118' MAIN BOOM 161' LUFFING JIB 220,500 LBS CTWT, FULL OUTRIGGERS

LIFTING AND RIGGING SOLUTIONS
647 NORTH HARTION STREET . ORANGE, CALIFORNIA 92868-1311
PHONE: 714/633-2100 FAX: 714/633-6901
FED I.D. NO. 95-3007071 A California Corporation

This document is the sole property of Mr. Crane Inc. and is to be used only by them in the execution of their work. It is lent to the borrower for his / her confidential use only. In consideration of the loan of this document, the borrower promises and agrees to return it upon request without being reproduced, copied, lent, or used for any purpose other than that for which it is furnished. These documents are not represented as third-party engineering products. They are the property of MCI and are issued only in conjunction with the work to be performed by MCI. This document is not to be used by others without the expressed written consent of MCI and releasing MCI of all responsibility. No liability or assumption of risk will be accepted by MCI for the unauthorized use of these documents. Veights, dimensions, and other information used in producing this document may have been furnished by others, and is assumed to be the most accurate information. MCI is not responsibility. All documents are preliminary until accepted by customer.

No. Date Revision

Scale:

3.14.17 Drawn By:

NTS

Dwg No.:

MC27084HL

Sht No.: